
ARTICLE





The Effect of E-Wom, Product Quality, and Brand Awareness on Purchase Intention at Babang Redo Coffee Shop

Alfiano Kilis ¹ ¹ Silvya Levina Mandey ² ¹ Rudy Steven Wenas ³ ¹

¹ Program Studi Magister Manajemen, Fakultas Ekonomi dan Bisnis Universitas Sam Ratulangi, Indonesia <u>alfianokilis2202@gmail.com</u>

² Program Studi Magister Manajemen, Fakultas Ekonomi dan Bisnis Universitas Sam Ratulangi, Indonesia <u>silvyalmandey@unsrat.ac.id</u>

³ Program Studi Magister Manajemen, Fakultas Ekonomi dan Bisnis Universitas Sam Ratulangi, Indonesia rudy.wenas@unsrat.ac.id

Citation

Kilis, A., Mandey, S. L., & Wenas, R. S. (2024). The effect of e-WOM, product quality, and brand awareness on purchase intention at Babang Redo Coffee Shop. Journal of Fintech, Business, and Development, 1(2), 25–42.

Submitted: 15-Oct, 2024 **Accepted:** 18-Nov, 2024 **Published:** 19-Dec, 2024

Vol. 1, **No. 2**, 2024. **10.62762/JTAE.2024.000000**

*Corresponding author: Alfiano Kilis¹ alfianokilis2202@gmail.com

Copyright © 2024 by author(s) and Scientific Research Publishing Inc. This work is licensed under the Creative Commons Attribution International License (CC BY 4.0).



Abstract

This study aims to determine the Analysis of E-WOM, Product Quality, and Brand Awareness on Purchase Intention at Babang Redo Coffee Shop. This study is an associative study using a quantitative approach. The population in this study were consumers at Babang Redo Coffee Shop per month, namely 2,100 people. Determination of the sample using the Slovin formula and a precision level of 10%, from a population of 2,100 people, the number of samples needed is 100 respondents. Sampling in this study was determined by the Slovin formula, and the analysis technique used the Multiple Linear Regression Analysis technique. The data used in this study are primary and secondary data. Data collection in this study was carried out using interview techniques, questionnaire distribution techniques and library techniques. The results of the study show that the E-WOM variable has a positive and insignificant effect on Purchase Intention, the Product Quality variable has a positive and significant effect on Purchase Intention, the Brand Awareness variable has a positive and significant effect on Purchase Intention, and E-WOM, Product Quality and Brand Awareness have an effect on Purchase Intention of Babang Redo Coffee.Based on the test results it can be concluded thatIt is important for Babang Redo Coffee to pay attention to Product Quality and Brand Awareness which are the determinants of Purchase Intention.

Keywords: E-WOM, Product Quality, Brand Awareness, Purchase Intention

Introduction

The public in general can see the great potential of the culinary industry business, especially as it is today in the digital era. The culinary industry is also commonly referred

to as the food and beverage industry. Coffee is a drink that is generally routinely consumed by the Indonesian people, especially in the morning before starting activities. A place to enjoy coffee, coffee shops have also begun to evolve from what was originally a traditional coffee shop such as a coffee shop, to a coffee shop that not only sells the taste of processed coffee products, but also sells a comfortable atmosphere for socializing or working.

Babang Redo Coffee. Redo started as a micro business, a coffee roastery in Manado city. Starting its first production in mid-2019, Redo focuses on carrying Arabica and Robusta coffee from local plantations in North Sulawesi. Based on the results of a previous survey by the author with the coffee shop manager, from January 2024 to the end of August 2024, Babang Redo Coffee only had around 2,628 visitors. The coffee shop manager also explained that there were several other business phenomena in the Babang Redo Coffee coffee shop, namely: the coffee shop marketing management was not managed properly and caused brand awareness in the community regarding the Babang Redo Coffee coffee shop to be still low. Another factor that also influences the low brand awareness of the public towards Babang Redo Coffee is the location of the coffee shop which is in a place that is difficult to be known by visitors, especially college students. The location of the coffee shop is not strategic enough, so that many people still do not know the Babang Redo Coffee shop.

Hidayatullah & Dirgantara (2018); Wijaksono et al. (2022); Yunikartika & Harti (2022) said that E-WOM has a positive and significant effect on purchase intention. Meanwhile, another study by Prastyo et al. (2018) stated that E-WOM has a negative and insignificant effect on purchase intention.

Product quality is said to have an effect on purchasing intentions, which is symbolized as variable Y. This is supported by research by Winarsih, Mandey, and Wenas (2022), which found that although product quality, such as food quality, has an effect on purchasing decisions, in some cases this effect may not be significant.

Briliana & Juli Silaen (2019); Maulana et al. (2022); Ningtiyas & Hidayat (2021) said that brand awareness has a positive and significant effect on purchase intention. Meanwhile, according to research by Azzari & Pelissari (2020), brand awareness does not have a direct effect on purchase intention.

Based on the business phenomenon and research gap, the author sees that there is still room to complete the previous research gap. For that reason, the author is interested and wants to research again through "The Influence of E-WOM, Product Quality, and Brand Awareness on Purchase Intention at Babang Redo Coffee Shop".

Research purposes

To find out the influence of E-WOM, Product Quality, Brand Awareness on 1. Purchase Intention of Babang Redo Coffee Shop?

2. To find out the influence of E-WOM on Purchase Intention of Babang Redo Coffee Shop?

3. To find out the effect of Product Quality on Purchase Intention of Babang Redo Coffee Shop?

4. To find out the influence of Brand awareness on Purchase Intention of Babang Redo Coffee Shop?

Overview of Insecurity in Nigeria

Marketing Management

(Kotler & Keller, 2021) Marketing can also be defined as a company function to identify unmet market needs and wants, measure the size and potential profits, determine target markets that can be served well, decide on products and programs that are appropriate to the target market, and call on company members to think and serve consumers.

So it can be concluded that marketing is a science that studies how to set prices, promotions, and distribution of a product or service by creating, offering, and exchanging it with target consumers.

Consumer Behavior

Keller & Kotler (2015) said a study that explains how individuals or groups choose, use, and dispose of products, services, and experiences to satisfy personal needs and desires is also called consumer behavior. So it can be concluded that consumer behavior is the action of a person or group in choosing, buying, assessing, and spending products and services that are expected to meet the needs of the consumer.

Purchase Intention

Purchase Intentionor customer purchase intention is the result of subjective assessment by customers after evaluating a product or service (Schiffman & Wisenblit, 2015). It can also be said that purchase intention is the customer's willingness to consider or think about purchasing a product or service. In Mirabi et al. (2015) purchase intention is a form of decision making carried out by consumers to learn the reasons for purchasing the product or service.

IndicatorPurchase Intention

Willingness to Purchase, Repurchase Consideration, Product Recommendation, Purchase Priority and Price Satisfaction.

Electronic Word of Mouth (E-WOM)

E-WOMis informal communication directed to consumers through internetbased technology related to the usefulness and characteristics of goods or services offered by sellers (Cheng et al., 2021). Platforms such as E-WOM include social media (Facebook, WeChat, discussion forums), online review websites (TripAdvisor, Zomato), and e-commerce websites (Amazon, Taobao) (Wang et al., 2018).

Electronic Word of Mouth (E-WOM) Indicator

Frequency of Online Reviews, Information Relevance and Trust in Online Reviews.

Product Quality

Wijaya (2018:9) defines the quality of goods/services as the totality of the combined characteristics of goods/services according to marketing, engineering, production, and maintenance which make the goods and services used meet consumer expectations.

Product Quality Indicators

Conformity to Consumer Expectations, Product Reliability, Product Durability, Product Safety, and Product Aesthetics.

Brand

The American Marketing Association (1960) explains that a brand is a name, term, sign, symbol, design, or a combination of all of these, which aims to identify the goods or services of one seller and can also differentiate them from other competing products. Meanwhile, in the book by Keller & Kotler (2021) many practicing managers agree that the definition of a brand is more than that. A brand is something that has created awareness, reputation, prominence, and others in the market.

Brand Equity

Fagundes et al. (2022) brand equity can be defined as a set of tools and obligations related to a brand (name and logo) that can add or subtract the value of a product or service to a company or from a company. According to Aaker & Joachimsthaler (2000), brand equity is divided into four dimensions, namely brand awareness, perceived quality, brand association, and brand loyalty.

Brand Awareness

Brand awareness can be defined as the ability of a brand to first appear in the mind of a potential consumer when he thinks of a product and how easily the brand is released. So it can be concluded that brand awareness is the ability of a potential consumer to recognize a brand when thinking of certain product categories (Kotler & Keller, 2021).

Previous Research

Siwi, Mandey, Ogi (2023) in a study entitledInfluence of Product Innovation, Product Quality, Price and Promotion on Brand awareness PT. Wuling Kumala Tomohon. The results of the study showed thatProduct innovation, product quality, price, and promotion have a significant positive effect on brand awareness.

Rantung, Mandey, Roring (2022) in this study entitled The Influence of E-WOM and Service Quality on Consumer Visiting Decisions at Onairlook Barbershop. The results of the study showed that E-WOM and service quality has a significant influence on consumer visiting decisions.

Rilya, Mandey, Wenas (2021) in this study entitled Effect of Brand Image, Product Quality, and Social Media on Consumer Purchase Intentions of Kokumi's Contemporary Drinks. The results of the study showed that brand image did not have a significant effect, but product quality and social media had an effect on purchase intentions.

Nurmono (2022)in his research entitledThe Influence of Price and Brand Image on Burger King Purchasing Decisions at Botani Square Bogor. The research results show that there ispartial results price has a negative and significant effect on purchasing decisions. While brand image has a positive and significant effect on purchasing decisions and simultaneously price and brand image have a positive and significant effect on purchasing decisions.

Research Model and Hypothesis. Research Model

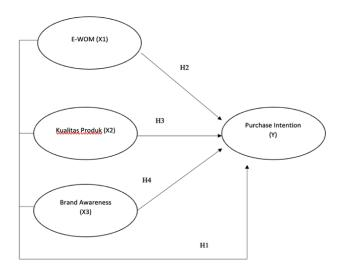


Figure 1. Research Model

Source: Results of Theoretical and Empirical Studies, 2024

Hypothesis

H1: Electronic Word of Mouth (E-WOM), Product Quality, and Brand Awareness have a significant influence on Purchase Intention at Babang Redo Coffee Shop.

H2: Electronic Word of Mouth (E-WOM) has a significant positive influence on Purchase Intention at Babang Redo Coffee Shop. H3: Product Quality has a significant positive influence on Purchase Intention at Babang Redo Coffee Shop.

H4: Brand Awareness has a significant positive influence on Purchase Intention at Babang Redo Coffee Shop

Methodology

The research method is a scientific way to collect original and accurate data with specific purposes and uses. The data obtained is developed and used to prove a certain knowledge so that the knowledge can be used to understand, prevent, and solve problems (Sugiyono, 2018). This study uses a quantitative approach that tests hypotheses by examining the causal relationship between variables.

Location and Place of Research

The location used as a research site is inBabang Redo Coffee Shop in the Megamas Manado area.

Method of collecting data

The data collection technique used is through a questionnaire. In this study, the questionnaire was submitted to respondents, namely consumers of Babang Redo Coffee Shop.The data used isprimary data and secondary data.

Population and Research Sample

Random sampling was used in this study.Sugiyono (2015: 124) random sampling is a sampling technique based on randomness, namely anyone who meets the researcher by chance/coincidence can be used as a sample, if it is considered to see someone who accidentally met then it is appropriate as a data source. By using the Slovin formula and a precision level of 10%, from a population of 2,100 people, the number of samples needed is 100 respondents.

Research Instrument Scale

According to Sugiyono (2019), the Likert scale is used to measure attitudes, opinions, and perceptions of individuals or groups regarding social phenomena. In this study, the Likert scale ranges from 1-5, which includes respondents' answers in five categories, namely strongly agree (5), Agree (4) Undecided (3), Disagree (2) and Strongly Disagree (1).

Operational Definition of Variables and Indicators.

1. E-WOM is informal communication directed to consumers through internet-based technology related to the usefulness and characteristics of goods or services offered by sellers (Cheng et al., 2021). Indicators: Frequency of Online Reviews, Relevance of Information, Trust in Online Reviews.

2. The quality of goods/services is the whole combination of characteristics of goods/services according to marketing, engineering, production, and maintenance that make the goods and services used meet consumer expectations Wijaya (2018:9).

Indicators: Conformity to Consumer Expectations, Product Reliability, Product Durability, Product Safety, Product Aesthetics.

3. Brand Awarenessis the ability of potential consumers to remember and recognize that a brand is part of a certain product category. Indicators: Brand Recognition, Brand Recall, Brand Association.

4. Purchase Intentionis the result of an assessment conducted subjectively by customers after evaluating a product or service. Indicators: Willingness to Buy, Repurchase Consideration, Product Recommendations, Purchase Priorities, Price Satisfaction.

Results and Discussion

Research result

Validity and Reliability Test of Questionnaire

Variables	Statement	Sig	Status	Cronbach Alpha	Status
E-WOM	X1.1	0.860	Valid	0.947	Reliable
	X1.2	0.906	Valid		Reliable
	X1.3	0.852	Valid	-	Reliable
	X1.4	0.894	Valid	-	Reliable
	X1.5	0.901	Valid		Reliable
	X1.6	0.922	Valid		Reliable
Product	X2.1	0.760	Valid	0.890	Reliable
Quality	X2.2	0.773	Valid		Reliable
-	X2.3	0.765	Valid		Reliable
	X2.4	0.697	Valid		Reliable
	X2.5	0.645	Valid		Reliable
	X2.6	0.752	Valid		Reliable
	X2.7	0.676	Valid		Reliable
	X2.8	0.684	Valid		Reliable
	X2.9	0.727	Valid		Reliable
	X2.10	0.725	Valid		Reliable
Brand	X3.1	0.758	Valid	0.772	Reliable
Awareness	X3.2	0.741	Valid		Reliable
	X3.3	0.719	Valid		Reliable
	X3.4	0.679	Valid		Reliable
	X3.5	0.538	Valid		Reliable
	X3.6	0.731	Valid		Reliable
Buying	Y.1	0.723	Valid	0.863	Reliable
decision	Y.2	0.756	Valid		Reliable
	Y.3	0.661	Valid		Reliable
	Y.4	0.763	Valid		Reliable
	Y.5	0.708	Valid		Reliable
	Y.6	0.728	Valid		Reliable
	Y.7	0.669	Valid		Reliable
	Y.8	0.724	Valid		Reliable

 Table 1.Results of Validity and Reliability Test of Questionnaire

Source: SPSS 27 data processing, 2024

Table 1 shows the validity and reliability test of respondents. Based on the results of the study, it shows that the items of the variable statements are declared valid because the correlation value has a significance value of less than 0.1966. The reliability test has a cronbach alpha value greater than 0.6 so that it can be stated that each statement is declared reliable.

Normality Test Results

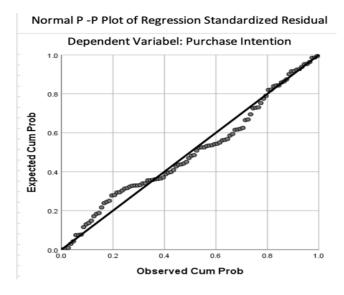


Figure 2.NormalPP Plot of Regression Standardized Residual

Source: SPSS 27 data processing, 2024

Figure 2 shows that there are no problems with the normality test because based on the graph above, the coordinate points between the observation values and the data follow the diagonal line, so it can be concluded that the data has normally distributed data.

Heteroscedasticity Test

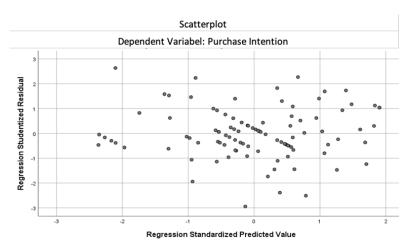


Figure 3. ResultsScatterplot

Source: SPSS 27 data processing, 2024

Figure 3 shows that the heteroscedasticity test shows points that are spread randomly

and no clear pattern is formed and in the distribution of these points they are spread below and above the number 0 on the Y axis. This indicates that there is no heteroscedasticity in the regression model, so the data is suitable for use.

Multicollinearity Test

	2				
	Model		Collinearity Statistics		
		Tolerance	VIF		
1	(Constant)				
	E-WOM	.967	1,034		
	Product Quality	.295	3.389		
	Brand Awareness	.294	3.405		

Table 2. ResultsCollinearity Model

Table 2 shows that there is no symptom of multicollinearity if the VIF value <10 The calculation results produce a value below 1, so it can be concluded that there is no symptom of multicollinearity in the regression model. In addition, it can be seen that the tolerance value is greater than 1, so it can be concluded that there is no symptom of multicollinearity.

Multiple Linear Regression Analysis

	Model	Unstandardized Coefficients		Standardized Coefficients	Т	Sig.	Collinearity Statistics	
		В	Std. Error	Beta			Toleranc e	VIF
	(Constant)	6,399	1,971		3.247	.002		
	E-WOM	.054	.041	.083	1,323	.189	.967	1,034
1	Product Quality	.261	.083	.357	3.137	.002	.295	3.389
	Brand Awareness	.574	.145	.453	3.972	.000	.294	3.405
					F	Sig.		
	Model	Sum of	Df	Mean Square				
		Squares						
	Regression	986,517	3	328,839	55,352	.000b		
	Residual	570,323	96	5,941				
	Total	1,556,840	99					

Table 3. Multiple Linear Regression Results

Source: SPSS 27 data processing, 2024

Regression Equation Y = 6,399 + 0.054 X1 + 0.261 X2 + 0.574 X3 illustrates that the independent variables E-WOM (X1), Product Quality (X2) and Brand Awareness (X3) in the regression model can be stated if one independent variable changes by 1 (one) and the others are constant, then the change in the dependent variable Purchase Intention (Y) is the value of the coefficient (b) of the value of the independent variable. Constant (@) of 6,399 gives the understanding that if E-WOM (X1), Product Quality (X2) and Brand Awareness (X3) simultaneously or together do not experience any change or are equal to zero (0), then the amount of Purchase Intention (Y) is 6,399 units.

Correlation Coefficient (R) and Determination Coefficient (R2)

M	odel	R	R Square	Adjusted R Square	Std. Error of the Estimate
	1	.796a	.634	.622	243,739

Table 4.Results of Correlation Coefficient (R) and Determination Coefficient (R2)

Source: SPSS 27 data processing, 2024

Table 4 Correlation Coefficient test results are seen from the results of the R section, which shows a value of .796. This means that the relationship between independent variables X1, X2, X3 and the dependent variable Y is 0.796 or 79.6%. This result explains that the relationship between independent variables and the dependent variable is grouped as a close or strong relationship. Table 4 shows that the R Square value of 0.634 means that 63.4% of the Purchasing Decision can be influenced or explained by variables X1, X2, and X3. While the other 36.6% is influenced by other variables that are not studied.

Based on the results of the statistical test, it is known that the t-count value of 1.323 is smaller than the t-table (1.660) and the significance value of 0.189 is greater than 0.05. This shows that E-WOM has a positive but insignificant influence on Purchase Intention. Therefore, the hypothesis that E-WOM significantly influences Purchase Intention is rejected (H0 is accepted, Ha is rejected).

Based on the statistical test, the t-value for Brand Awareness is 3.972, which is greater than the t-table (1.660), with a significance value of 0.000 which is smaller than 0.05. This indicates that Brand Awareness has a positive and significant influence on Purchase Intention. Thus, the third hypothesis is accepted (Ha is accepted, H0 is rejected), implying that an increase in Brand Awareness significantly drives an increase in Purchase Intention.

Discussion

The Influence of E-WOM on Purchase Intention

The results of the study showed thatbased on the data described in the regression model, the E-WOM coefficient of 0.054 shows a positive influence on Purchase Intention, although not significant. This result shows that although E-WOM plays a role in increasing Purchase Intention, the factor is not strong enough compared to other variables, such as Brand Awareness and Product Quality. This finding is in line with previous research. Zhang et al. (2019) found that the influence of E-WOM on Purchase Intention tends to weaken when faced with very diverse and complex product information.

InfluenceProduct Quality on Purchase Intention

The results of this study indicate that the influence of product quality on purchase

InfluenceBrand Awarenessagainst Purchase Intention

The results of this study indicate thatBrand Awarenesson purchase intention is positive and significant, so statistically it can be concluded that the alternative hypothesis (Ha) is accepted and the null hypothesis (H0) is rejected.This finding is supported by several previous studies.Huang and Sarigöllü (2020) showed that Brand Awareness increases Purchase Intention by strengthening consumer trust in brands, especially in product categories that require high trust such as health and beauty products.

The Influence of E-WOM, Product Quality, andBrand Awarenessagainst Purchase Intention

The results of the study showed thatBased on statistical analysis, it was found that the calculated F value of 55.352 with a significance value of 0.000 indicates that simultaneously, the three independent variables (X1, X2, and X3) have a significant effect on purchase intention (Y). This means that changes that occur in the E-WOM, product quality, and Brand Awareness variables will directly affect consumer purchasing decisions. In addition, the R Square value of 0.634 indicates that 63.4% of purchasing decisions can be explained by the three variables, indicating a strong and significant relationship between these variables and purchase intention. This finding is supported byCheung and Thadani (2012) emphasized that E-WOM has a significant impact on purchasing decisions because it can strengthen consumer trust, especially in complex or expensive products

Conclusion

1. E-WOM, Product Quality and Brand Awareness influence Purchase Intention of Babang Redo Coffee.

2. E-WOMhas a positive and insignificant effect on Purchase Intention of Babang Redo Coffee.

3. Product quality has a positive and significant effect on Purchase Intention of Babang Redo Coffee.

4. Brand Awarenesshas a positive and significant effect on Purchase Intention of Babang Redo Coffee.

Suggestion

1. It is important for Babang Redo Coffee to pay attention to Product Quality and

Brand Awareness which are the determinants of Purchase Intention.

2. For further researchers, it is recommended to expand the scope of research with larger objects.

References

- 1. Aaker, D. A. (1991). Managing brand equity: capitalizing on the value of a brand name. Free Press.
- 2. Aaker, D. A., & Joachimsthaler, E. (2000). Brand leadership. Free Press.
- 3. Ajzen, I. (1991). The theory of planned behavior. Organizational Behavior and Human Decision Processes, 50(2), 179–211. https://doi.org/10.1016/0749- 5978(91)90020-T
- 4. Ajzen, I. (2005). Attitudes, Personality and Behavior (T. Manstead, Ed.; 2nd ed., Vol. 5). Open University Press.
- 5. Ajzen, I., & Fishbein, M. (1975). A Bayesian analysis of attribution processes. Psychological Bulletin, 82(2), 261–277.
- Ali, H. (2019). Building Repurchase Intention and Purchase Decision: Brand Awareness and Brand Loyalty Analysis (Case Study Private Label Product in Alfamidi Tangerang). Saudi Journal of Humanities and Social Sciences, 04(09), 623– 634.https://doi.org/10.36348/SJHSS.2019.v04i09.009
- 7. American Marketing Association. (1960). Marketing definitions: A glossary of marketing terms. American Marketing Association.
- Azzari, V., & Pelissari, A. (2020). Does Brand Awareness influence purchase intention? The mediating role of brand equity dimensions. Brazilian Business Review, 17(6), 669– 685.https://doi.org/10.15728/BBR.2020.17.6.4
- Babić Rosario, A., de Valck, K., & Sotgiu, F.(2020). Conceptualizing the electronic word-ofmouth process: What we know and need to know about eWOM creation, exposure, and evaluation. Journal of the Academy of Marketing Science, 48(3), 422– 448.https://doi.org/10.1007/s11747-019-00706-1
- 10.Baldwin, W. (2018). The restauranteurship of Hong Kong's premium Japanese restaurant market. International Hospitality Review, 32(1), 8–25.https://doi.org/10.1108/IHR-07-2018-0004
- 11.Briliana, V., & Juli Silaen, N. (2019, August 5). Creating Purchase Intention Through Positive Electronic WOM, Brand Attitude, Satisfaction, and Brand Awareness. Case of Wardah Exclusive Lip Cream on Instagram.https://doi.org/10.4108/eai.6-12-2018.2286282
- 12. Cheng, X., Gu, Y., Hua, Y., & Luo, X. (Robert). (2021). The Paradox of Word-of-Mouth in Social Commerce: Exploring the Juxtaposed Impacts of Source Credibility and Information Quality on SWOM Spreading. Information & Management, 58(7), 103505.https://doi.org/10.1016/j.im.2021.103505
- 13. Curvelo, ICG, Watanabe, E. A. de M., & Alfinito, S. (2019). Purchase intention of organic food under the influence of attributes, consumer trust and perceived value. Revista de Gestão, 26(3), 198–211.https://doi.org/10.1108/REGE-01- 2018-0010
- 14. Dabbous, A., & Barakat, K. A. (2020). Bridging the online offline gap: Assessing the impact of brands' social network content quality on Brand Awareness and purchase intention. Journal of Retailing and Consumer Services, 53,

101966.https://doi.org/10.1016/j.jretconser.2019.101966

- 15. Dall'Olmo Riley, F. (2016). The Routledge Companion to Contemporary Brand Management (F. Dall'Olmo Riley, J. Singh, & C. Blankson, Eds.; 1st ed.). Routledge.
- 16.eMarketer Report. (2022). Global SocialNetworkUsers2022.https://www.insiderintelligence.com/content/global-social-network-users- 2022
- 17.Fagundes, L., Gomes-e-Souza Munaier, C., & Crescitelli, E. (2022). The influence of social media and brand equity on business-to-business marketing. Revista de Gestao.https://doi.org/10.1108/REGE-07-2021-0114
- 18.Fenetta, A., & Keni, K. (2020). The Influence of Brand Awareness and Perceived Quality on Purchase Intention: Brand Loyalty as a Mediating Variable. Journal of Business Management and Entrepreneurship, 4(6), 270.https://doi.org/10.24912/jmbk.v4i6.9792
- 19. Fauzi, MA, Nya-Ling, CT, Thurasamy, R., & Ojo, AO (2018). An integrative model of knowledge sharing in Malaysian Higher Learning Institute. Kybernetes, 47(5), 1031– 1052.https://doi.org/10.1108/K-10-2017-0388
- 20.Ferdinand, A. (2002). Development of purchase interest of extension brands (3rd ed.). Diponegoro University Publishing Agency.
- 21. Firdayulia, A., & Jamiat, N. (2021). The influence of electronic word of mouth on purchasing interest in Kopi Tuku shops. Journal of Communication and Business, 8(2).
- 22. Foroudi, P., Dinnie, K., Kitchen, P.J., Melewar, T.C., & Foroudi, M.M. (2017). IMC antecedents and the consequences of planned brand identity in higher education. European Journal of Marketing, 51(3), 528–550.https://doi.org/10.1108/EJM-08-2015-0527
- 23.Ghozali, I. (2014). SEM Alternative Method using Partial Least Squares (PLS) (4th ed.). Diponegoro University Semarang.
- 24. Guha, S., Mandal, A., & Kujur, F. (2021). The social media marketing strategies and its implementation in promoting handicrafts products: a study with special reference to Eastern India. Journal of Research in Marketing and Entrepreneurship, 23(2), 339–364.https://doi.org/10.1108/JRME-07-2020-
- 25.Hair, J.F., Hult, G.T.M., Ringle, C.M., Sarstedt, M., Danks, N.P., & Ray, S. (2021). Partial Least Squares Structural Equation Modeling (PLS-SEM) Using R. Springer International Publishing.https://doi.org/10.1007/978-3-030-80519-7
- 26.Hair, J.F., Page, M., & Brunsveld, N. (2020). Essentials of Business Research Methods (4th ed.). Routledge.
- 27.Hajli, N. (2019). The impact of positive valence and negative valence on social commerce purchase intention. Information Technology & People, 33(2), 774–791.https://doi.org/10.1108/ITP-02-2018-0099
- 28.Hanaysha, J.R. (2018). An examination of the factors influencing consumer's purchase decisions in the Malaysian retail market. PSU Research Review, 2(1), 7– 23.https://doi.org/10.1108/PRR-08-2017-0034
- 29. Handarkho, Y.D. (2020). Impact of social experience on customer purchase decisions in the social commerce context. Journal of Systems and Information Technology, 22(1), 47–71.https://doi.org/10.1108/JSIT-05-2019-0088
- 30. Harun, A., Prybutok, G., & Prybutok, V. (2018). Do millennials in the USA care about the fast food industry's involvement in corporate social responsibility? Young Consumers, 19(4), 358–

381.https://doi.org/10.1108/YC-02-2018-00776

- 31.Hassan, H., Pourabedin, Z., Sade, A. B., & Chai, J. (2018). Loyalty membership for luxury hotels in Malaysia. International Journal of Tourism Cities, 4(2), 179–193.https://doi.org/10.1108/IJTC-01-2017-0004
- 32. Hidayatullah, MR, & Dirgantara, IMB (2018). The influence of electronic word of mouth, celebrity endorsement, social media marketing on purchase intention with brand image as an intervening variable (Study on Levi's fashion products in Semarang City). Journal of Management, 7(4), 1–10.
- 33. Hult, G.T.M., Mena, J.A., Ferrell, O.C., & Ferrell, L. (2011). Stakeholder marketing: a definition and conceptual framework. AMS Review, 1(1), 44–65.https://doi.org/10.1007/s13162-011-0002-5
- 34.Ismagilova, E., Dwivedi, Y. K., Slade, E., & Williams, M. D. (2017). Traditional Word-of-Mouth (WOM) (pp. 515).https://doi.org/10.1007/978-3-319-52459-7_2
- 35.Ismail, IJ, & Changalima, IA (2022). Thank you for sharing! Unraveling the perceived usefulness of word of mouth in public procurement for small and medium enterprises. Management Matters.https://doi.org/10.1108/MANM-01-2022-0005
- 36. Iyer, P., Davari, A., & Paswan, A. (2016). Green products: Altruism, economics, price fairness and purchase intention. Social Business, 6(1), 39– 64. https://doi.org/10.1362/204440816X14636485174912
- 37.Jamali, M., & Khan, R. (2018). The Impact of Consumer Interaction on Social Media on Brand Awareness and Purchase Intention. Case Study of Samsung.
- 38.Journal of Marketing & Logistics, 1(1), 114– 129.http://jml.kasbit.edu.pk/Current%20Issue/Page%20114%20-129.pdf
- 39.Juliana, J., Pramezwary, A., Yudistira, IGAA, Pramono, R., & Situmorang, JMH (2021). The Effect of Advertising and Service Quality on Consumer Purchase Intention Hotels: An Experimental Study. Webology, 18(2), 815–831.https://doi.org/10.14704/WEB/V18I2/WEB18356
- 40.Keller, K. L., & Brexendorf, T. O. (2019). Measuring Brand Equity (pp. 1409–1439). Springer Reference Wirtschaft.https://doi.org/10.1007/978-3-658-13342-9_72
- 41. Keller, K. L., & Kotler, P. (2015). Marketing Management (15th, Global ed.). Pearson.
- 42.Keller, K. L., Parameswaran, A. M. G., & Jacob, I. (2015). Strategic Brand Management: Building, Measuring, and Managing Brand Equity (4th ed.). Pearson India Education Services Pvt.https://jdih.kemenparekraf.go.id/katalog-1-produk-law
- 43. Kotler, P., & Keller, K. L. (2017). Marketing Management (15th ed.). Pearson. Kotler, P., & Levy, S. J. (1969). Broadening the Concept of Marketing. Journal of Marketing, 33(1), 10.https://doi.org/10.2307/1248740
- 44.Krejcie, R. v, & Morgan, D. W. (1970). Determining sample size for research activities. Educational and Psychological Measurement, 607–610.
- 45. Kurniasari, M., & Budiatmo, A. (2018). The influence of social media marketing, marketing, Brand Awareness on purchasing decisions with purchase interest as an intervening variable J.Co donuts & coffee Semarang. Journal of Business Administration, 7(3), 152–159.
- 46.Kusawat, P., & Teerakapibal, S. (2022). Cross-cultural electronic word-of-mouth: a systematic literature review. Spanish Journal of Marketing ESIC.https://doi.org/10.1108/SJME-06-

2021-0116

- 47.Latan, H., & Noonan, R. (2017). Partial Least Squares Path Modeling. Springer International Publishing.https://doi.org/10.1007/978-3-319-64069-3
- 48.Lee, JE, Goh, ML, & Mohd Noor, MN bin. (2019). Understanding purchase intention of university students towards skin care products. PSU Research Review, 3(3), 161– 178.https://doi.org/10.1108/PRR-11-2018-0031
- 49. Martin-Fuentes, E., Mellinas, J.P., & Parra-Lopez, E. (2021). Online travel review rating scales and effects on hotel scoring and competitiveness. Tourism Review, 76(3), 654– 668.https://doi.org/10.1108/TR-01-2019-0024
- 50. Maulana, A., Solihat, A., Trijumansyah, A., Adhirajasa Reswara Sanjaya, U., & Jakarta, U. (2022). Increasing consumer interest in buying Mas Jay Bandung meatballs through social media marketing and brand awareness. 3(1), 2022.
- 51. Mehyar, H., Saeed, M., & Baroom Ali Al-Ja'afreh, H. (2020). The Impact of Electronic Word of Mouth on Consumers Purchasing Intention. Journal of Theoretical and Applied Information Technology, 98(2), 183–193.http://www.jatit.org/volumes/Vol98No2/2Vol98No2.pdf
- 52. Michelle, P. Yu. (2018). Electronic word of mouth influence on consumer purchase intention. Journal of Fundamental and Applied Sciences, 10(3S), 126–141. https:///www.ajol.info/index.php/jfas/article/view/171488
- 53. Mirabi, V., Akbariyeh, H., & Tahmasebifard, H. (2015). A Study of Factors Affecting on Customers Purchase Intention Case Study: the Agencies of Bono Brand Tile in Tehran. Journal of Multidisciplinary Engineering Science and Technology, 2(1), 267–273. http://www.jmest.org/wpcontent/uploads/JMESTN42350395.pdf
- 54.Naujoks, A., & Benkenstein, M. (2020). Who is behind the message? The power of expert reviews on eWOM platforms. Electronic Commerce Research and Applications, 44, 101015.https://doi.org/10.1016/j.elerap.2020.101015
- 55. Ningtiyas, G., & Hidayat, C.W. (2021). The influence of beauty vlogger as electronic word of mouth on purchase intention of Wardah cosmetic products with Brand Awareness as a mediating variable. Journal of Management Student Research, 8. Noorlitaria, AG, Pangestu, FR, Fitriansyah, Surapati, U., & Mahsyar, S. (2020). How does Brand Awareness affect purchase intention in medication by perceived quality and brand loyalty. Journal of Critical Reviews, 7(02).https://doi.org/10.31838/jcr.07.02.20
- 56.Nurita, A. (2022). Condition of Food and Beverage Processing Industry in Indonesia. https://www.djkn.kemenkeu.go.id/younwil-North Sulawesiegoofing off/bacaarticle/15588/Condition-of-Food-and-Beverage-Processing-Industry-in-Indonesia.html.
- 57.Nuseir, M.T. (2019). The impact of electronic word of mouth (E-WOM) on the online purchase intention of consumers in the Islamic countries a case of (UAE). Journal of Islamic Marketing, 10(3), 759–767.https://doi.org/10.1108/JIMA-03-2018-0059.
- 58. Panjaitan, R. (2018). Marketing Management (Sukarno, Ed.). Sukarno Pressindo. Peña-García, N., Gil-Saura, I., Rodríguez-Orejuela, A., & Siqueira-Junior, J.
- 59.R. (2020). Purchase intention and purchase behavior online: A cross-cultural approach. Heliyon, 6(6), e04284.https://doi.org/10.1016/j.heliyon.2020.e04284
- 60.Pina, R., & Dias, Á. (2021). The influence of brand experiences on consumer-based brand equity. Journal of Brand Management, 28(2), 99–115.https://doi.org/10.1057/s41262-020-00215-5

- 61.Prastyo, NA, Suharto, A., & Tyas, WM (2018). The influence of E-WOM (electronic word of mouth) and price on purchase interest in online shops. Journal of Economics.
- 62. Preston, C. C., & Colman, A. M. (2000). Optimal number of response categories in rating scales: reliability, validity, discriminating power, and respondent preferences. Acta Psychologica, 104(1), 1–15.https://doi.org/10.1016/S0001-6918(99)00050-5
- 63. Mr.A., Santoso, T.I., Asbari, M., Ilham, D., & Sunarsi, D. (2021). Education Research Quantitative Analysis for Little Respondents: Comparing of Lisrel, Tetrad, GSCA, Amos, SmartPLS, WarpPLS, and SPSS. Journal of Teacher Studies and Learning, 4(2), 335–351.
- 64. Rahman, MS, Hossain, MA, Rushan, MRI, Hoque, MT, & Hassan, H. (2020). Conceptualizing online fashion brand recognition: scale development and validation. Spanish Journal of Marketing ESIC, 24(1), 73–96. https://doi.org/10.1108/SJME-10-2019-0080 Ratchford, B. T. (2020). The history of academic research in marketing and its implications for the future. Spanish Journal of Marketing ESIC, 24(1), 3–36.https://doi.org/10.1108/SJME-11-2019-0096
- 65.Rosen, E. (2002). The Anatomy of Buzz: How to Create Word-of-Mouth Marketing (1st ed.). Doubleday.
- 66. Satish, K., Venkatesh, A., & Manivannan, A.S.R. (2021). Covid-19 is driving fear and greed in consumer behavior and purchase patterns. South Asian Journal of Marketing, 2(2), 113–129.https://doi.org/10.1108/SAJM-03-2021-0028
- 67. Schiffman, L. G., & Wisenblit, J. (2015). Consumer Behavior (11th, Global ed.). Pearson Education.
- 68. Sekaran, U., & Bougie, R. (2016). Research Methods for Business: A Skill- Building Approach (7th ed.). John Wiley & Sons.
- 69. Serra-Cantallops, A., Ramon-Cardona, J., & Salvi, F. (2018). The impact of positive emotional experiences on eWOM generation and loyalty. Spanish Journal of Marketing ESIC, 22(2), 142–162.https://doi.org/10.1108/SJME-03-2018-0009
- 70. Shahid, Z., Hussain, T., & Azafar, F. (2017). The Impact of Brand Awareness on Consumers' Purchase Intention. Journal of Marketing and Consumer Research, 33.https://core.ac.uk/download/pdf/234694288.pdf
- 71. Shamsuddin,MF, Hassan, S., Ishak, MF, & Ahmad, Z. (2020). Study of Purchase Intention Towards Skin Care Products Based on Brand Awareness and Brand Association. Journal of Critical Reviews, 7(16), 990–996. https://ir.unikl.edu.my/jspui/bitstream/123456789/25103/1/Study%20of%20purchase% 20intention%20towards%20skin%20care%20products%20based% 20on%20brand%20awareness%20and%20brand%20association.pdf
- 72. Siddiqui, MS, Siddiqui, UA, Khan, MA, Alkandi, IG, Saxena, AK, & Siddiqui, JH (2021). Creating Electronic Word of Mouth Credibility through Social Networking Sites and Determining Its Impact on Brand Image and Online Purchase Intentions in India. Journal of Theoretical and Applied Electronics CommerceResearch, 16(4), 1008– 1024.https://doi.org/10.3390/jtaer16040057
- 73. Sidharta, RBFI, Sari, NLA, & Suwandha, W. (2018). Purchase Intention on Islamic Bank Products Reviewed from Brand Awareness and Brand Image with Trust as a Mediating Variable. MIX: Scientific Journal of Management, 8(3), 562.https://doi.org/10.22441/mix.2018.v8i3.007
- 74. Siegert, G., & Rimscha, MB von. (2017). Commercial Communication in the Digital Age (7th

- 75.Sosanuy, W., Siripipatthanakul, S., Nurittamont, W., & Phayaphrom, B. (2021). Effect of Electronic Word of Mouth (E-WOM) and Perceived Value on Purchase Intention during the COVID-19 Pandemic: The Case of Ready-to-Eat Food. International Journal of Behavioral Analytics, 1(10), 1-16.https://ijbmcjournals.org/wp-content/uploads/2021/10/ijba-vol-1_2_10_2021-1.pdf
- 76. Statistics. (2022). Numberde usuarios mensuales de Instagram a nivel mundial desde 2020 hasta 2026.https://es.statista.com/estadisticas/1038171/numero-de-usuarios-activosmensuales-de-instagram-en-el-mundo/
- 77.Sugiyono. (2017). Qualitative Research Methods: For Research that is: Exploratory, Enterpretive, Interactive, and Constructive. (SY Suryandari, Ed.). Alfabeta.
- 78. Sugiyono. (2018). Qualitative, Quantitative, and R&D Research Methods. Alfabeta Publisher.
- 79. Suhariadi, F. (2013). Human Resource Management: In Theoretical-Practical Approach (1st ed.). Airlangga University Press.
- 80. Sulthana, AN, & Vasantha, S. (2019). Influence Of Electronic Word of Mouth eWOM On Purchase Intention. International Journal of Scientific & Technological Research, 8(10). https:///www.researchgate.net/profile/A- Navitha-Sulthana/publication/341109605_Influence_of_Electronic_Word_of_Mouth_eWOM_on_Purch ase _Intention/links/5eae5118299bf18b9591038a/Influence-of-Electronic-Word-of-MoutheWOM-on-Purchase-Intention.pdf
- 81. Świtała, M., Gamrot, W., Reformat, B., & Bilińska-Reformat, K. (2018). The influence of Brand Awareness and brand image on brand equity an empirical study of logistics service providers. Journal of Economics and Management, 33, 96–119.https://doi.org/10.22367/jem.2018.33.06
- 82.Talwar, M., Talwar, S., Kaur, P., Islam, AKMN, & Dhir, A. (2021). Positive and negative word of mouth (WOM) are not necessarily opposites: A reappraisal using the dual factor theory. Journal of Retailing and Consumer Services, 63, 102396.https://doi.org/10.1016/j.jretconser.2020.102396
- 83. Tariq, M., Abbas, T., Abrar, M., & Iqbal, A. (2017). EWOM and Brand Awareness impact on consumer purchase intention: mediating role of brand image. Pakistan Administrative Review, 1(1), 84–102.
- 84.The Sultan of Jakarta. (2022). Nippon-Kan. https://www.sultanjakarta.com/id/dining/detail/3/nippon-kan
- 85. Thejaya, I. (2019). The Influence of Sales Promotion and Brand Awareness on Purchase Interest at Manna Kopi. Journal of Management and Business Start-Up, 4(3).
- 86. Veloutsou, C., & Delgado-Ballester, E. (2018). New challenges in brand management. Spanish Journal of Marketing ESIC, 22(3), 254–271.https://doi.org/10.1108/SJME-12-2018-036
- 87.Wang, J.-J., Wang, L.-Y., & Wang, M.-M. (2018). Understanding the effects of EWOM social ties on purchase intentions: A moderated mediation investigation. Electronic Commerce Research and Applications, 28, 54–62.https://doi.org/10.1016/j.elerap.2018.01.011
- 88.Watanabe, EA de M., Torres, C.V., & Alfinito, S. (2019). The impact of culture, evaluation of store image and satisfaction on purchase intention at supermarkets. Revista de Gestão, 26(3), 256–273.https://doi.org/10.1108/REGE-12-2017-0009.

89. Winarsih, R., Mandey, SL, & Wenas, RS (2022). The Influence of Price Perception, Food Quality,

and Store Atmosphere on Consumer Purchasing Decisions at Dabu-Dabu Lemong Resto and Coffee in the Megamas Area in Manado. EMBA Journal: Journal of Economic, Management, Business and Accounting Research, 10(3), 388.https://doi.org/10.35794/emba.v10i3.41953

- 90.Wijaksono, W., Santoso, A., & Pristi, ED (2022). Analysis of the Influence of Product Diversity, Lifestyle and EWOM on Consumer Purchase Interest at Kedai Gusti Ponorogo. Journal of Management and Innovation, 5(2).
- 91.World Health Organization. (2020). Indonesia: WHO coronavirus disease COVID-19.https://covid19.who.int/region/searo/country/id
- 92.Yemen, Z. (2018). The Effect of Word of Mouth Marketing on the Purchase Behavior Via Brand Image and Perceived Quality. Montenegrin Journal of Economics, 14(2), 175– 182.https://doi.org/10.14254/1800-5845/2018.14-2.12
- 93.Yan, Q., Wu, S., Zhou, Y., & Zhang, L. (2018). How differences in eWOM platforms impact consumers' perceptions and decision-making. Journal of Organizational Computing and Electronic Commerce, 28(4), 315–333.https://doi.org/10.1080/10919392.2018.1517479
- 94.Yang, X. (2022). Consumers' purchase intentions in social commerce: the role of social psychological distance, perceived value, and perceived cognitive effort. Information Technology & People, 35(8), 330–348.https://doi.org/10.1108/ITP-02-2022-0091
- 95. Yunikartika, L., & Harti, H. (2022). The Influence of Social Media Marketing and Electronic Word Of Mouth (E-WOM) on Culinary Purchase Interest Through Trust as an Intervening Variable on the Instagram Account @carubanmangan. Journal of Business Economics, 6, 212–230.
- 96.Zha, D., Melewar, T.C., Foroudi, P., & Jin, Z. (2020). An Assessment of Brand Experience Knowledge Literature: Using Bibliometric Data to Identify Future Research Direction. International Journal of Management Reviews, 22(3), 287– 317.https://doi.org/10.1111/ijmr.12226
- 97.Naufal, MH, & Syaefulloh, S. (2023). The Influence of E-Word of Mouth and Brand Image on Purchase Intention through Costumer Satisfaction Food and Beverage (FNB) in Pekanbaru City. Al Qalam: Journal of Religious and Social Sciences, 17(6), 3876.https://doi.org/10.35931/aq.v17i6.2818
- 98. Thalia, D., Aliya, S., Gunarto, M., & Helmi, S. (2024). The Influence of Employee Engagement and Work Environment on Employee Performance at PT. Agronusa Alam Perkasa. Journal of Economics, 13(1), 2278–2290.https://doi.org/10.54209/economics.v13i01
- 99.R., Woruntu, AIJ, Nelwan, OS, & Lengkong, VPK (2023). A. I. J. Woruntu., O. S. Nelwan., V. P. K. Lengkong Product on Purchasing Decisions at PT. Mandala Finance Tbk, Ratahan Branch Glend M. C. Sualang, The Influence of Electronic Word of Mouth (E-Wom), Price, and Product Quality on PU. 11(2), 335–344.
- Yapanto, LM, Diah, AM, Kankaew, K., Dewi, AK, Dextre-Martinez, WR, Kurniullah, AZ,
 & Villanueva-Benites, LA (2021). The effect of crm on employee performance in banking industry. Uncertain Supply Chain Management, 9(2), 295–306. https://doi.org/10.5267/j.uscm.2021.3.003.